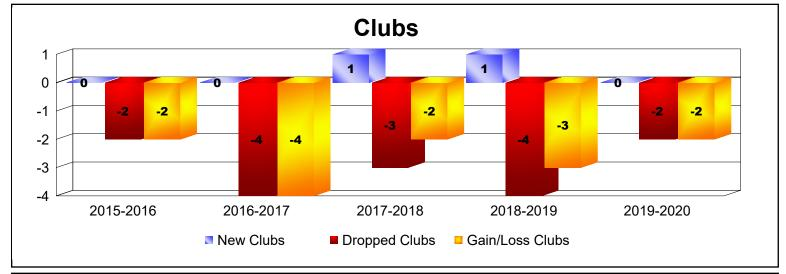
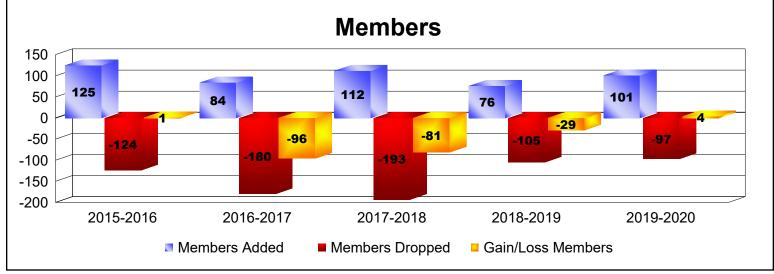
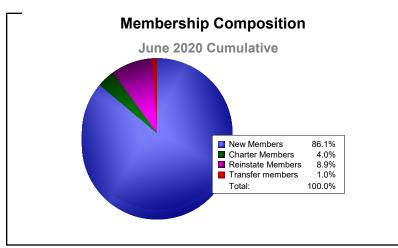
District 118 T

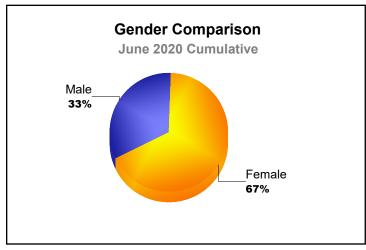
As of June 2020 Cumulative

Year	New Clubs	Dropped Clubs	Gain/ Loss Clubs	New Members	Charter Members	Reinstate Members	Transfer Members	Total Member Added	Total Members Dropped	Gain/ Loss Members
2015-2016	0	-2	-2	111	6	3	5	125	-124	1
2016-2017	0	-4	-4	67	5	1	11	84	-180	-96
2017-2018	1	-3	-2	79	23	0	10	112	-193	-81
2018-2019	1	-4	-3	33	33	3	7	76	-105	-29
2019-2020	0	-2	-2	87	4	9	1	101	-97	4
Average	0	-3	-3	75	14	3	7	100	-140	-40









MBR0065 Page 1 of 1 7/7/2020 3:39:39AM